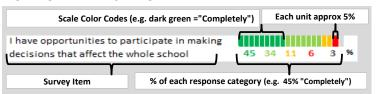
ASPIRA - EARLY COLLEGE HS

MY VOICE, MY SCHOOL Parent/Guardian Survey 2016 Report

HOW TO READ THIS REPORT



MEASURE SCORES

Scores are calculated by aggregating the response items in that measure, giving more weight to those reponse items that are harder to agree with.

· Because schools are compared to other schools in the district, performance may be labeled "weak" despite having a majority of positive responses to individual items.




0-19 VERY WEAK

RESPONSE RATE

My School's Response Rate 50%

- Results not reported for schools with a response rate less than 30%.
- · Response rate estimated by dividing the school's April 2016 enrollment by total number of children parents report having at the school.

SURVEYED PARENT RACE



SCHOOL RECOMMENDATION

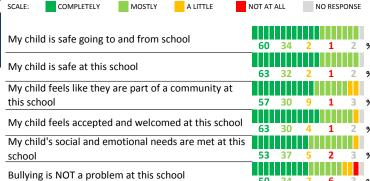
How likely are parents to recommend this school, on a scale of 1 to 10?

My School's Average Score

SCHOOL SAFETY

8.5

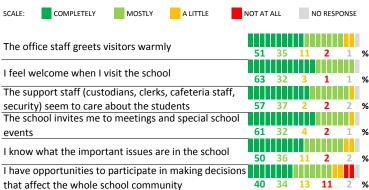
How much do you agree with the following statements about your child's school?



SCHOOL COMMUNITY

My School's Score 59	NEUTRAL
----------------------	---------

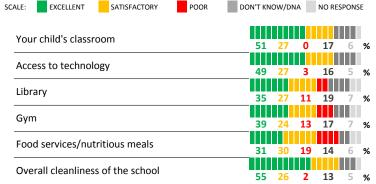
How much do you agree with the following statements about your child's school?



QUALITY OF FACILITIES

NEUTRAL

How would you rate the quality of the following facilities at your school?



PARENT-TEACHER PARTNERSHIP

My School's Score	71	STRONG

iviy School's Score	/1	STRUNG				
How much do you agree with the following state	ements abou	ıt you	r child's			
teacher?						
SCALE: COMPLETELY MOSTLY A LITTLE	NOT AT	NOT AT ALL NO RESPONSE				
The teacher(s) respects me				ш		
The teacher(s) respects the	80	18	1 1	1	%	
The teacher(s) does his or her best to help my cl	hild					
learn	72	24	1 1	2	%	
The teacher(s) always has my child's best interes	st in					
mind	69	26	1 2	2	%	
I am comfortable sharing my concerns with this						
teacher(s)	68	23	6 1	2	%	
My child can learn a lot from this teacher(s)						
	66	30	1 2	1	%	
My child will be more successful as an adult bec	ause					
of this teacher(s)	66	27	4 1	2	%	
The teacher(s) let me know what they are worki	ng					
on in class	61	23	11 3	2	%	
The teacher(s) contacts me personally to discuss	s my					
child (strengths, weaknesses)	51	27	11 10	1	%	
The teacher(s) provides suggestions for how to						
support my child in school	59	20	11 7	3	%	

ADDITIONAL ITEMS

How much do you agree with the following statements?

	SCALE:	COMPLETELY	MOSTLY	A LITTLE	NOT AT	ſ ALL	NO RE	SPONS	E
,									
I'm happy with my child's summer learning									
opportunities.				53	30 1	3 2	2	%	
	I feel like grading practices in this school are fair								
,					55	39	2 1	3	%
The children at this school respect the school staff					ff .				
,	THE CHILL	il eli at tilis scilo	or respect the	scrioor star	53	34	9 2	2	%
	School ID -	400013	Networ	c - Charter					

